
Worksheet 1 Toys

Name:	
Class:	

Look, read and write the numbers.



Worksheet 2 How old is he?

Name:	
Class:	

Look, read and write the numbers.



Her name's Kim. She's five. Her favourite toy is her monster. His name's Ben. He's eight. His favourite toy is his ball.

- Her name's Mia. She's seven. Her favourite tou is her kite.
- His name's Sam. He's four. His favourite toy is his train.
- Choose and circle. Then ask a friend.



How old is **he** / (she)?



What's his / her name?



What's **his** / **her** favourite toy?



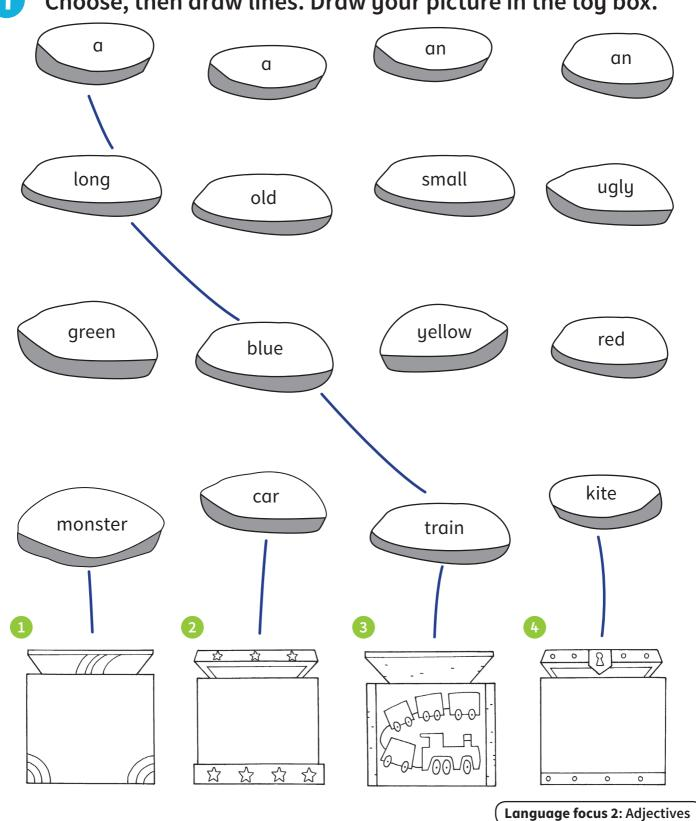
How old is he / she?

Language focus 1: What's his / her ... ? How old is he / she ... ?

Worksheet 3 A long blue train

Name:
Class:

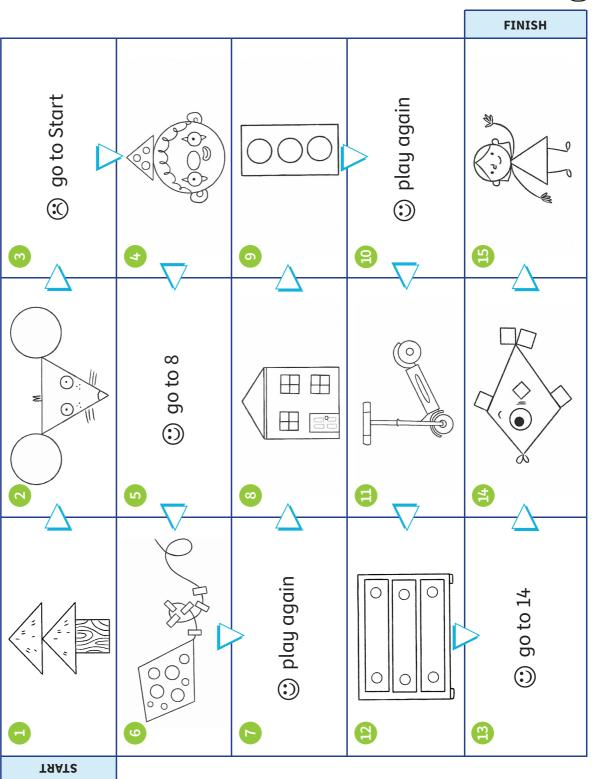
Choose, then draw lines. Draw your picture in the toy box.



Spot the shapes

Name: Class:

1 Look and colour. Then play.



Maths: 2D shapes