



#### Г. К. Мітчелл

# Англійська мова English

Підручник для 2 класу закладів загальної середньої освіти (з аудіосупроводом)

Рекомендовано Міністерством освіти і науки України



Київ Видавництво «Лінгвіст» 2019 «Рекомендовано Міністерством освіти і науки України» (Наказ Міністерства освіти і науки України від 28.03.2019 №407)

#### Видано за державні кошти. Продаж заборонено

#### Мітчелл Г.К.

М67 Англійська мова. English. Підручник для 2 кл. загальноосв. навч. закладів (з аудіосупроводом) / Г.К. Мітчелл. – К.: Видавництво «Лінгвіст», 2019. – 112 с.

ISBN (укр.) 978-617-7713-20-2

Підручник з аудіосупроводом призначений для вивчення англійської мови в 2-му класі, розроблений згідно з Державним стандартом початкової загальної середньої освіти Нової української школи та відповідно до Типової освітньої програми для закладів загальної середньої освіти. Видання має ґрунтовну комунікативну й діяльнісну спрямованість, відповідає віковим особливостям учнів і закладає міцний фундамент для подальшого успішного навчання.

УДК 811.111 кл2(075.2)

Аудіосупровід до підручника Ви знайдете за посиланням http://lib.imzo.gov.ua/







1	We're back!	4
2	Party time!	16
3	Home and family	28
4	Friends	40
5	Animals	<b>52</b>
6	My town	64
7	My favourite food	76
8	Clothes	88
	Phonics	100
	Grammar boxes	108
	Syllabus	110

#### 21st century competencies



cooperation



critical thinking



creativity



autonomous learning







personal and social responsibility




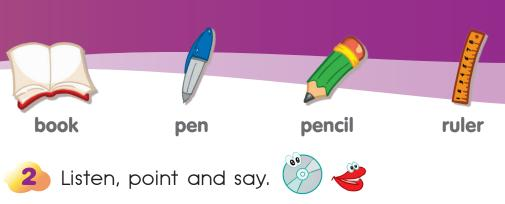
### la We're back!




### Back to school ABCs

ABCDEFG






















Listen, point and read.





















What's that? It's a computer.

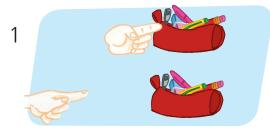
What's = What is It's = It is



Listen, point and say.



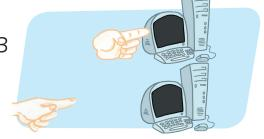












4





Point, ask and answer.













What's that?



It's a book.

### 1c 12345678910 two three four five six seven eight nine




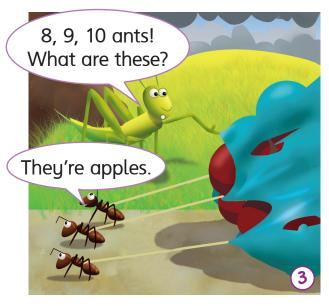
Listen, point and read. 🙌 👛



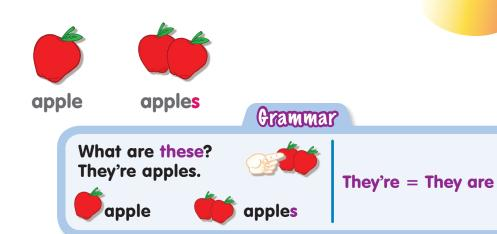


### The grasshopper and the ants



















3 Look at activity 2. Ask and answer. 🗳 🤪






### 10 STARS

Listen, point and read.











star















VALUE Work as a team.

## Martin world 1















Listen, point and read.





My classroom

Hi! My name's Liuda and I'm from Ukraine. My desk is green and my pen is red. This is my bag and these are my books.





Hello! My name is Kevin. I'm from the UK. My desk is green and my bag is blue. My chair is yellow. These are my two books and my two pens.



Ž Read and say **Liuda, Kevin** or **B** for both. 凗



- 1 My desk is green.
- 2 My pen is red.
- 3 I'm from Ukraine.
- 4 My bag is blue.
- 5 I'm from the UK.

Draw your classroom and write.



# LANGUAGE SMORT TIME 1

1

Find the words and write them in your notebook. Then point and say.

a=1

b=2

**c**=3

**d**=4

e=5

f=6

**g**=7

h=8

i=9

/j=10

k=11

**l**=12

\**m**=13

n=14

**0**=15/

\p=16

q=17

r=18

**5**=19/

\t\_20

4=21/

v=22

W = 23

×=24

**y**=25

**Z**=26

16 5 14 3 9 12

3 15 13 16 21 20 5 18

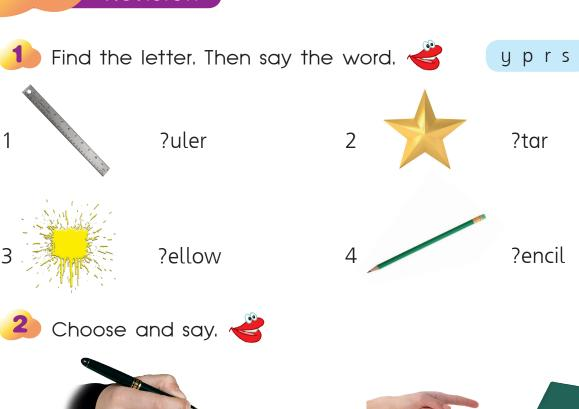
18 21 2 2 5 18

18 21 12 5 18



Write a word with numbers. Then give it to your partner to write the word.

### Revision





What's **this / that**? It's a pen.





What's **this / that**? It's a computer.



What's **this / that**? It's a pencil case.

3 Draw a classroom object. Then ask and answer with your partner, What's this? It's a... 

[2] 

[3] Draw a classroom object. Then ask and answer with







り Say and point. 🤏



1 pen

2 pencil



















2 Say and point. 🗳











two three four five six seven eight nine



3 Say and point. 🗳





4 Say and point. 🤏

















blue

red green yellow

Welcome! star

kids



Say and point.





What's that? It's my bag.



What's this? It's a rubber.



What are these? They're apples.

#### **2**a Party time!



## Presents







уо-уо





teddy bear ball

Grammar

How many yo-yos? Two yo-yos.



**2** Listen, point and say.











10







 ${\color{red} 3}$  Look at the pictures in activity 1. Ask and answer.  ${\color{gray} 4}$ 
















Listen, point and read.











#### Grammar

What are those? They're Iollipops.















а



























Listen, point and read.
















#### Grammar

What colour are they? They're pink.

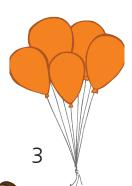


2 Listen and say Yes or No.

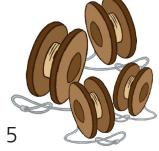












lacksquare Look at activity 2. Ask and answer.





2

#### Let's play

#### Grammar

Are they lollipops?

Yes, they are. No, they aren't.

aren't = are not



**1** Look and read. Then play.







Make a birthday card.











Write on your card. 🚱 To: ... From: ...





Happy Birthday, Nick! This is for you.



Thank you.

## SMOTC world 2









give

flower



Listen, point and read.







## Mother's Day

It's Mother's Day in Ukraine today! Let's make breakfast for mum. Let's make a card and give her a present and flowers.







Look and say. 🗳



What's this?



How many presents?



How many flowers?



Draw a present you want to give your mum and write what it is.





Listen, point and repeat.





Look! Red and yellow make orange.







Blue and yellow make green.







Red and white make pink.









What's your favourite colour?

Look and say. 👛









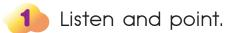








## 2 Revision





















2 Draw two of the same object and colour them in. Then ask and answer with your partner, What are those? They're..., What colour are they? They're...







り Say and point. 🗳













🙎 Say and point. 🗳


















present balloon cake lollipop hat card

3 Say and point. 🗳















4) Say and point. 🔏









**5**) Say and point. 🤏





How many presents? Five presents.



Are they yo-yos? Yes, they are.



What are those? They're lollipops.



What colour are they? They're pink.

#### **3**a Home and family



Listen and point. Then sing.





### My family photos



Rat-a-tat-tat. Who's that? It's my sister, Jane. That's her name! That's her name!



Rat-a-tat-tat. Who's that? It's my father. It's my mother. It's my father. It's my mother.



Rat-a-tat-tat. Who's that? It's my brother, Ben. Say it again! Say it again!













father mother

sister

brother

#### Grammar

Who's that? It's my sister.




Who's = Who is It's = It is































Listen, point and read.














#### Grammar

Is that your < Yes, it is. How old is she? sister? No, it isn't. She's ten years old.


isn't = is not


2 Listen, point and say.














Ask and answer. 🗳 💝















Listen, point and read.





#### Goldilocks and the Three Bears









#### Grammar

Where's the doll?

It's on the bed.
It's under the bed.
It's in the wardrobe.



Where's = Where is

Where are the dolls? They're on the TV.



**2** Listen, point and say.















ᢃ Look at activity 2. Ask and answer. ┪





## 3 Story time







Listen, point and read.













VALUE

Help your elders.

## SMOTTE world 3











Listen, point and read.





My name's Mario. I'm from Italy. This is my bedroom. My bag is on the table. But where's my pencil case? It's on the bed.





My name's Vlad. I'm from Ukraine. This is my bedroom. But where's my bag? It's under the table.







 $oxed{2}$  Look at the pictures and say  $oldsymbol{\mathsf{T}}$  for True or  $oldsymbol{\mathsf{F}}$  for False.  $\red{\mathcal{C}}$ 



- 1 (picture 1) The lamp is on the table.
- 3 (picture 1) The bag is under the bed.
- 4 (picture 2) The TV is on the desk.

2 (picture 2) The chair is green.



3 Draw your room and write. 🤴 🧵



# HISTORY SMORT time 3



The apples are red.

The cat is on the chair.

Draw an item *on*, *in* or *under* another item and colour it in. Then ask and answer with your partner, *Where's the...? It's on/in/under the...* 

3 Revision

🚺 Point and say. 🗳

father mother grandfather grandmother



2 Listen and say Yes or No.

















🚺 Say and point. 🌂













father mother

sister

grandfather grandmother brother



Say and point. \*











3 Say and point. 🤏













lamp

sofa

bed

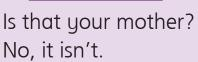
wardrobe



4 Say and point. 🗳









It's on the desk.



Where's the puzzle? Where are the dolls? They're in the wardrobe.



Oh, I'm sorry!



How old are you? I'm eight years old.

4a

### Friends 11 12 13 14 15

eleven twelve thirteen fourteen fifteen



Listen and point. Then sing.



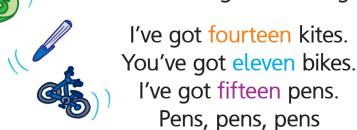






I've got eleven balls. You've got twelve dolls. I've got thirteen toys.

Toys, toys, toys
For all the girls and boys!







seventeen





nineteen

twenty



I've got a book. I've got = I have got




You've got a puzzle. You've got = You have got

🔼 Listen, point and say. 🧖














 $oldsymbol{3}$  Point to what you have got. Then say.  $^{ au}$ 









I've got a ball. You've got a yo-yo.















Listen, point and read.














Have you got a dog? Yes, I have.
No, I haven't.

haven't = have not











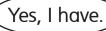




Ask and answer. \*



Have you got a cat?







Find someone who has got:

a cat

a dog

a fish

a snake

a rabbit

a bird















green eyes

blue eyes



Listen, point and read.









This is Emma. She's six. She has got brown hair and brown eyes.



This is Henry. He's seven. He has got fair hair and green eyes.



This is Mary. She's six too. She has got fair hair and blue eyes.




He has got brown hair. She has got blue eyes.



2 Look at activity 1 and say Yes or No. 🗳











**3** Listen and point.











Look at activity 1 and say. ^





It's Henry.



### Let's play











mouth

nose

big ears

small ears

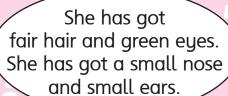


**1** Let's play!















**1** Make a missing pet poster.









Write about your pet.



This is..., my... ... has got...

Show and say.



This is Lilly, my rabbit. She has got brown eyes, big ears and a small nose.



# World 4







pattern



Listen, point and read.





Vyshyvankas are traditional Ukrainian shirts. We can see animals, flowers and different patterns on them. They are white, red, black, blue, orange and other colours.



Read and look. Then point and say. 🗳





This is my family. My mother (1) has got a blue and red vyshyvanka. My **father** (2) has got a vyshyvanka with red flowers. My grandmother (3) and I have got red, white and blue patterns on our vyshyvankas.

Draw your family in traditional clothes. Then write.  $lak{80}$ 



### smarttime 4 SCIENCE









frog





Listen, point and read.





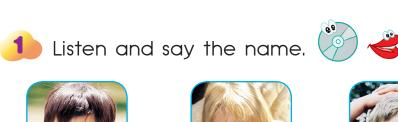
What's in a pond? This is a duck. It's brown and white. It has got small eyes. This is a lizard. It has got two This is a frog. eyes. It's green and red.



Find a picture of your favourite animal. Then write.



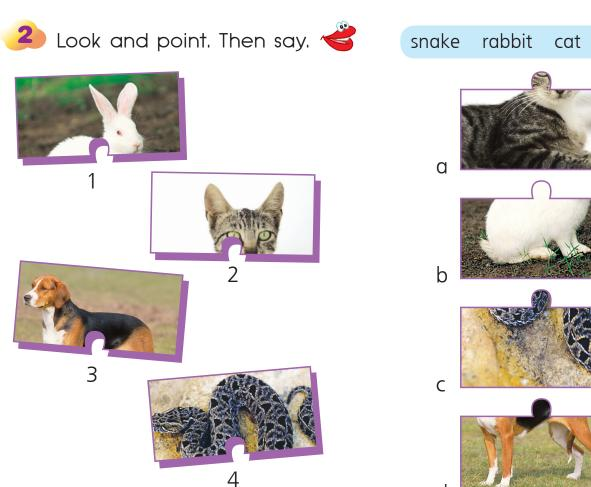
# 4 Revision







dog









り Say and point. 🗳



22

eleven 16 twelve 17 thirteen 18 fourteen 19 fifteen









sixteen

seventeen

eighteen

nineteen

twenty



2 Say and point. 🗳

















3 Say and point. 🗳

dog









4) Say and point. 🤏





vyshyvanka



shirt



pattern





5) Say and point. 🗳





Have you got a cat? No, I haven't.



I've got a rabbit.



She has got small ears and a big mouth.

### 5a Animals 3







parrot

monkey

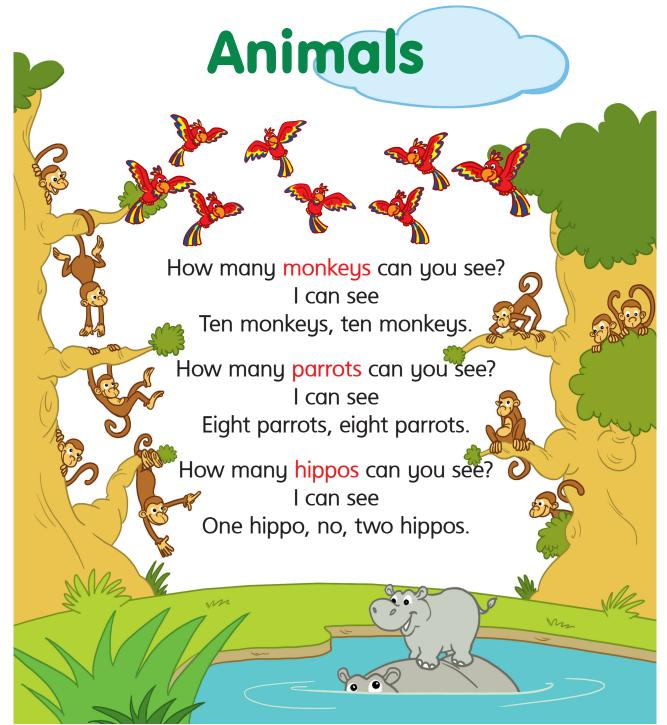
hippo



Listen and point. Then sing.







How many dogs can you see?
I can see two dogs.





2 Listen, point and say.




































Listen, point and read.

















Can you swim? < Yes, I can. No, I can't.

can't = cannot

2 Listen, point and say.







3 Ask and answer.

















Listen, point and read.







It can jump. It can't fly.




It can fly and talk.
It can jump, but it can't fly.

2 Listen, point and say.











C



**3**) Guess. 🗳 🏺









It's a parrot.

b

# Story time



Listen, point and read.










climb

lion

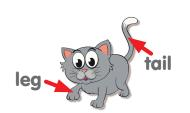
zebra

### Can lions run?






### Story time











VALUE

Respect animals.

# Market world 5











Listen, point and read.







The bison is a very big animal. It's brown and it has got long legs and two horns. It can run.





The beaver is a small animal. It is brown and it has got big teeth. It can dive.

왿 Read and say **Yes** or **No**. 🌂



- 1 The bison is a big animal.
- 2 The begver is white.
- 3 The beaver has got small teeth.
- 4 The bison has got two horns.
- 5 The bison can dive.
- Choose one animal from activity 1. Draw it and write about it.









Listen, point and read.









各 Read and say **Yes** or **No**. 🥌



- The tree is red and brown.
- The bird is small.

- 2 The bear is big.
- 4 The flowers are yellow.



Draw a forest and write about it.



# Revision



Look, point and say. 📹




crocodile zebra lion monkey beaver giraffe bison parrot elephant penguin



















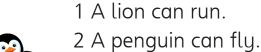


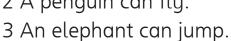


陷 Read and say **Yes** or **No**. 🗳










- 4 A crocodile can't swim.
- 5 A zebra can't talk.
- 6 A monkey can climb.





Choose an animal and write what it can/can't do.







🚺 Say and point. 🌂

















talk

swim

run

jump

fly

climb



ঽ Say and point. 🤏













hippo

monkey

parrot crocodile penguin elephant

lion

zebra













3 Say and point.  $^{\prime}$ 





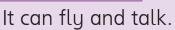




4) Say and point. 🤏









It can't climb.



Can it fly? No, it can't.



Can you swim? Yes, I can.



It can swim, but it can't fly.



How many hippos can you see? Five hippos.

### **6**a My town







pet shop toy shop school park

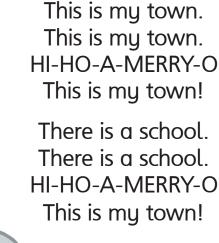


Listen and point. Then sing.





### This is my town



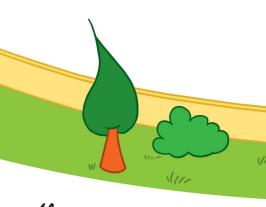
There is a school. There is a school. HI-HO-A-MERRY-O This is my town!

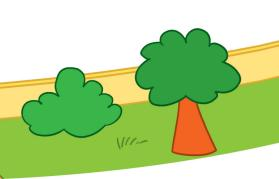
There is a park. There is a park. HI-HO-A-MERRY-O This is my town!

There is a toy shop. There is a toy shop. HI-HO-A-MERRY-O This is my town!

ARK







### There's a pet shop.



There's = There is



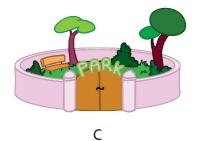
Listen, point and say.











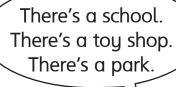


d



3 Let's play!

















hospital

cinema

police station

And there

are three



Listen, point and read.





There are two







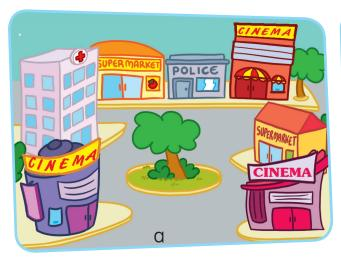


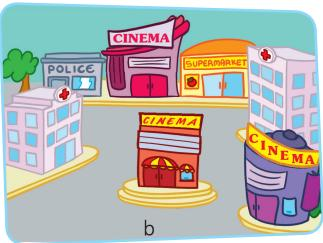
There are two hospitals in my town.



2 Listen and point.







3 Draw a town and say. 🧵 🗳







There is a school in my town. There are two cinemas, two parks and three supermarkets in my town.











Listen, point and read.







**Tom** Is there a restaurant in your town?

Jim Yes.

**Tom** Is there a zoo in your town?

Jim No.

**Tom** Is there a playground in your town?

Jim Yes. There are three playgrounds in my town.

**Tom** Three playgrounds? Wow!

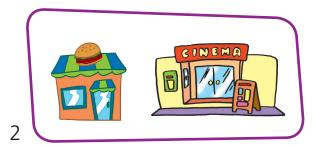


Is there a zoo in your town? < Yes. No.

2 Listen and point.







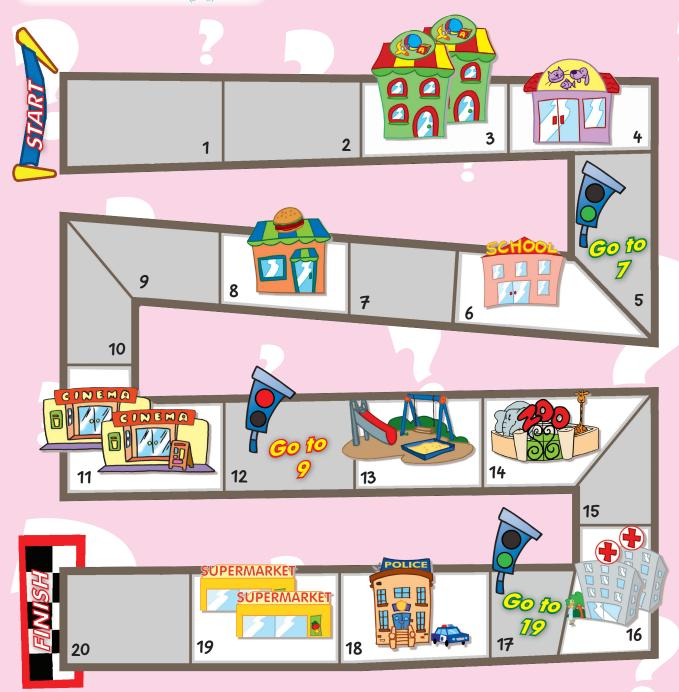


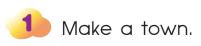
















Write about your town. 🦞



There's a... There are...

Show and say.



There's a school in my town.



# SMOTC world 6











garden

theatre

museum



Listen, point and read.





### **Kyiv**

Kyiv is in Ukraine. It is on the Dnipro River. There are gardens and parks in Kyiv. There are also theatres, museums and other beautiful buildings.

The Cathedral of St Sophia is a very big building. It's an old church. Another building in Kyiv is the Golden Gate. It has got a big door. There's an opera house in Kyiv too. It's a beautiful city!







🚄 Read and say **Yes** or **No**. 🚄



- 1 There are gardens in Kyiv.
- 2 There are museums in Kyiv.
- 3 The Cathedral of St Sophia is small.
- 4 The Golden Gate is a church.



Draw your favourite place in Ukraine and write about it.







Listen, point and read.





### Road Signs

You are in a street. Look around! There are blue and red signs. Always look at the signs!

Blue signs: Go straight. Turn right. Turn left. Red signs: Don't turn left. Don't turn right. Stop!



2 Look, point and say. 🗳











Draw a road sign, colour it in and write.



## Revision



Look, point and say. Where can you find these things? 🚤





toy shop hospital supermarket pet shop park restaurant



2 Look, point and say. 🗳











Read and draw in your notebook.



There's a toy shop in my town. There are two schools in my town. There are two hospitals in my town. There's a zoo in my town.









🚺 Say and point. ⋖















hospital

school

restaurant

park

toy shop

police station











supermarket

pet shop

cinema

playground

**ZOO** 











Say and point.











Go straight.







3) Say and point. 🔏







4) Say and point. ⋖



There is a playground in my town.



There are two schools in my town.



Is there a supermarket in your town? Yes.

#### **7**a My favourite food



Listen and point. Then sing.





### What's your favourite food?

I like meat.

I like rice.

I like cheese.





2 Listen and point to the food the girl likes.



3 Look at activity 1 and say. 🗳 🥟







#### Grammar

Do you like chips? Yes, I do./No, I don't. I don't like chips.





don't = do not



Listen and point.













































Listen, point and read. 👏





# Children around the World

Andy is from New York City in the USA. Nee is from Bangkok, Thailand.

What do they do every day?





What time do you get up?

Andy: I get up at 8.00.

Nee: I get up at 7.00.

What time do you go to school?

**Andy:** I go to school at 9.00. **Nee:** I go to school at 8.00.

What time do you go home?

Andy: I go home at 3.00.

Nee: I go home at 4.00.

What time do you go to bed?

**Andy:** I go to bed at 10.00. **Nee:** I go to bed at 9.00.

#### Grammar

I get up at eight o'clock. What time do you go to bed? At nine o'clock.







- 1 I get up at eight o'clock.
- 2 I go to school at eight o'clock.
- 3 I go home at three o'clock.
- 4 I go to bed at nine o'clock.

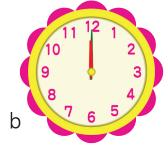


Listen and point. Then say.
















Ask and answer.







At nine o'clock.








Listen, point and read.










### **Healthy food VS Unhealthy food**

What do you have for breakfast?





VALUE

Eat healthily.

## SMOTTE world 7







fruit



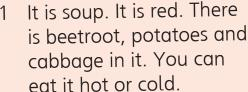
varenyky





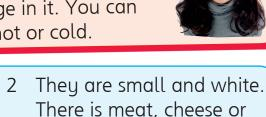


Listen, point and read.









fruit in them. I like them

with sour cream too!





3 What are these? They are small cabbage rolls. There is meat and rice in them too!





Read and say **Yes** or **No**.



- Borshch is green soup.
- 2 There is cabbage in borshch
- 3 Varenyky are small and white.

- 4 You can eat varenuku with sour cream.
- 5 There isn't rice in holubtsi.
- Draw and write about your favourite food.



## MATHS SMORE Time 7













soup bec

bread

salad chicken

#### Grammar

How much is the soup? It's €5. How much are the beans? They're €4.



Look at the menu. Then ask and answer. ^









Hello, can I help you?

They're €10.

. It's €14. Yes, please. How much are the sandwiches?

How much is the fish?

Thank you.






Make your own menu. Then ask and answer.



7 Revision





2 Listen, point and say.























get up

2

go to school

3

go home



go to bed





I like chips. Do you Meg like chips?

Jack No, I don't. I don't like chips.



How much is the sandwich? It's €3.



What time do you go to school? I go to school at 8.00.

#### **8**a Clothes



jeans

skirt



Listen and point. Then sing.





I'm wearing a dress. I'm wearing a dress. Who am I? I'm Jess

I'm wearing jeans. I'm wearing a T-shirt. Who am I? I'm Burt.

You're wearing a T-shirt. You're wearing a skirt. I know you! You're Kate.



#### Grammar

I'm wearing a skirt.

You're wearing jeans.

I'm = I am
You're = You are



**2** Listen and point.





































Listen, point and read.













#### Grammar



He's wearing trainers. She's wearing a hat.



He's = He is She's = She is



Listen and point.











3 Draw and say.





He's wearing a T-shirt, jeans and trainers. He's wearing glasses.







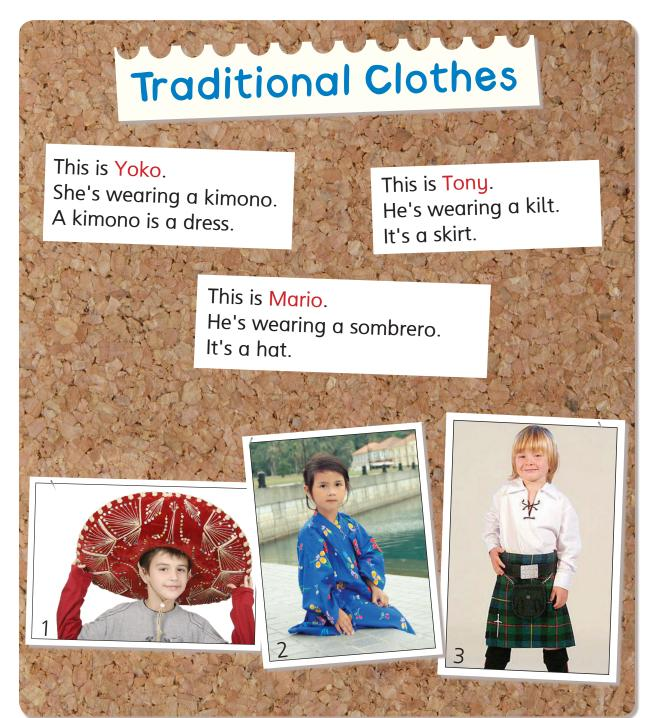




Listen, point and read.













1 Yoko is wearing a dress.

2 Tony is wearing trousers.





3 Mario is wearing a hat.

Listen and say **Yes** or **No**.













Think about a classmate and say.

2



He's wearing a T-shirt. It's black. He's wearing jeans.





It's Jack!

8

#### Let's play









tumn winter

#### spring

#### Grammar

Is he wearing Yes, he is. she glasses?



**1** Let's play! (



Boy or girl?

Is he wearing a jacket?

Is he wearing a hat?

It's winter.





Yes, he is.

Boy.

Yes, he is.

Yes.



Make a fashion model.









Write about your fashion model.



This is...

He's/She's wearing...

lt's...

Use your model in a fashion show.



This is Amy. She's wearing a jacket. It's pink. She's wearing a skirt. It's yellow, black and white.



This is Greg. He is wearing a hat. It's blue. He's wearing jeans and trainers. He's wearing glasses.

## SMark world 8









football

origami



Listen, point and read. Then match.





This is Oleg.
He is a student. In this picture, he is wearing shorts and a T-shirt. He has got a black and white ball. What is his hobby?

0-0 0 0 0-0-0



This is Anna.

She is a student too. In this picture, she is wearing a red and white skirt. She has got a small bag too. It is white.

She likes paper animals. What is her hobby?



football



- 1 Is Oleg wearing jeans?
- 2 Is Anna wearing a dress?
- 3 Is Oleg wearing a T-shirt?
- 4 Is Anna a student?
- Draw your best friend. Then write what he/she is wearing and what his/her hobby is.

## artime 8 SCIENCE









Look, guess and point.

























2

3

2) Look and say, 🗳











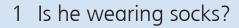
Look at the items in activity 2 and write, e.g. 1. It is silk.



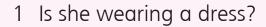
3

Read, look and say Yes, he/she is or No, he/she isn't.





- 2 Is he wearing shorts?
- 3 Is he wearing a jacket?
- 4 Is he wearing glasses?



- 2 Is she wearing a shirt?
- 3 Is she wearing trainers?
- 4 Is she wearing trousers?





🚄 Look, read and say. 🤏



- A This is Liz. She's wearing a
  - (1) white / green dress, a
  - (2) **jacket / hat** and glasses.

It's (3) winter / summer.



B This is Dan. He's wearing trousers, a (1) **T-shirt / shirt** and a (2) **jacket / hat**. It's (3) **spring / winter**.





🕦 Say and point. 🗳













T-shirt



trousers

shorts

glasses







jacket





Say and point.





3) Say and point. 🔏



















4) Say and point. 🔏







summer











I'm wearing a dress.



Is she wearing a hat? Yes, she is.



He's wearing a T-shirt and jeans.




Is he wearing trousers? No, he isn't.

## **Phonics**

**1** Listen and say.





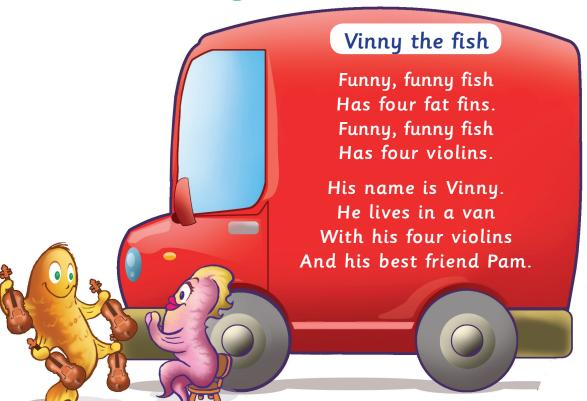




2 Listen and chant.

















2 Listen and chant.





#### Tom the monkey

Tom the monkey Is on my bed. Tom has a mango On his head.

It isn't in his mouth. It isn't on his nose. It isn't in his hand Or on his nine little toes!




## **Phonics**

















#### Pat and Lynn


What's that? What's that? It's Pat, the fat cat. It has got a hat.

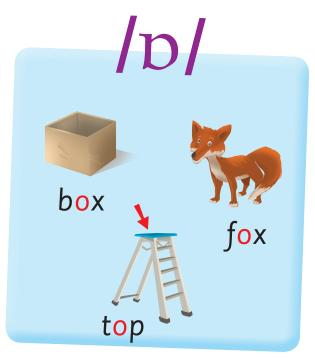
What's this? What's this? It's Lynn, the fish. It has got a big fin.











2 Listen and chant.





#### Jen the hen and Bob the fox



My pet hen, Jen, Has got two legs, two legs, Ten eggs, ten eggs And a red head!

Bob the fox is next to the box. Can Bob the fox hop on the top? Hop, hop, hop On the top, top, top!

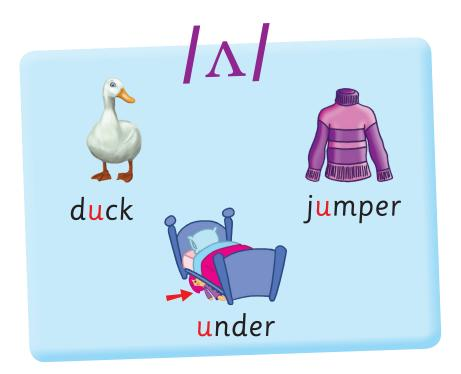


## **Phonics**

**1** Listen and say.







2 Listen and chant.





#### My duck


I've got a duck. A small, hungry duck! Where's my duck?


Look! Look! There is your duck! It's under the jumper!











2 Listen and chant. 🖑





The chimp and the sheep

Look at the chimp. It has got peaches. It is on the chair. And peaches are everywhere!

Look at the sheep. They have got shirts. They are on the chairs. And shirts are everywhere!




## Phonics

**1** Listen and say.









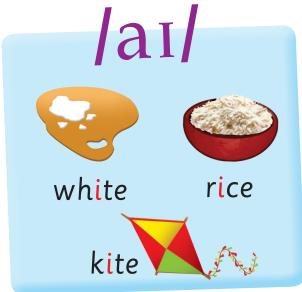
2 Listen and chant.














2 Listen and chant.









### Grammar Boxes

#### 1 We're back!

**1**b





What's this? It's a bag.

What's that? It's a computer.

What's = What is It's = It is

What are these?
They're apples.







apples

They're = They are

### 2 Party time!

How many yo-yos?
Two yo-yos.



What are those?
They're lollipops.



What colour are they?
They're pink.



2 Let's play

Are they Ses, they are. No, they aren't.

aren't = are not

### 3 Home and family

Who's that?
It's my sister.



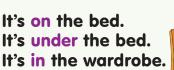
Who's = Who is

It's = It is

Is that your <a href="Yes">Yes</a>, it is. sister? <a href="No">No</a>, it isn't. How old is she? She's ten years old.

isn't = is not

Where's the doll?





Where's = Where is

Where are the dolls? They're on the TV.



#### 4 Friends



I've got a book. I've got = I have got



You've got a puzzle. You've got = You have got

Have you got a dog? < Yes, I have. No, I haven't.

haven't = have not

#### Grammar boxes



He has got brown hair. She has got blue eyes.



#### 5 Animals

How many dogs can you see?
I can see two dogs.



Two dogs.



Can you swim? < Yes, I can.

can't = cannot

5c

It can jump.



It can fly and talk.
It can jump, but it can't fly.

### 6 My town

6a There's a pet shop.



There's = There is

**6**b

There are two hospitals.



Is there a zoo in < Yes. your town?

### 7 My favourite food

7a

I like rice.



sandwich 
tomato

sandwiches

tomatoes



**7b** Do you like chips? Yes, I do./No, I don't. I don't like chips.



don't = do not

7c I get up at eight o'clock.
What time do you go to bed?
At nine o'clock.

**7** Smart time

How much is the soup? It's €5. How much are the beans? They're €4.

#### 8 Clothes

8a I'm wearing a skirt.
You're wearing jeans.



I'm = I am You're = You are

3b 👰

He's wearing trainers.
She's wearing a hat.



He's = He is She's = She is

8 Let's play

Is  $\begin{vmatrix} he \\ she \end{vmatrix}$  wearing < Yes,  $\begin{vmatrix} he \\ she \end{vmatrix}$  is. she isn't.



Syllabus	Cross-curricular / 21st Century Competencies	Grammar	Vocabulary	Phonics
module 1 We're back! p.4	Language (alphabet)  Language (alphabet)  Language (alphabet)  Walue  Work as a team.	What's this? It's a (bag). What's that? It's a (computer). What are these? They're (apples).	Classroom objects Numbers 1-10 Colours	/f/ feet fat fish /v/ van vase violin
module 2 Party time! p.16	Art (mixing colours)	How many (yo-yos)? Two (yo-yos). What are these? They're (lollipops). What colour are they? They're (pink). Are they (lollipops)? Yes, they are. / No, they aren't.	Toys Party objects Colours	/m/ monkey mum mouth /n/ nose nurse nine
module 3  Home and family p.28	History (Roman Villa)  Line Control  Value  Help your elders.	Who's that? It's my (sister). Is that your (sister)? Yes, it is. / No, it isn't. How old is (she)? (She)'s (ten) years old. Where's the (doll)? It's on the (bed). It's under the (bed). It's in the (wardrobe). Where are the (dolls)? They're (on the TV).	Family members Furniture	/æ/ cat fat hat /1/ fin fish pink
module 4 Friends p.40	Science (animals in a pond)	I've got a (book). You've got a (puzzle). Have you got a (dog)? Yes, I have. / No, I haven't. He has got (brown hair). She has got (blue eyes).	Numbers 11-20 Animals Parts of the face	/e/ bed leg red /p/ box fox top

	Cross-curricular / 21st Century Competencies	Grammar	Vocabulary	Phonics		
module 5 Animals p.52	Science (a forest)  Substituting the service of the	How many (dogs) can you see? I can see two (dogs). One dog. Two dogs. Can you (swim)? Yes, I can. / No, I can't. It can (jump). It can't (fly). It can (fly) and (talk). It can (jump), but it can't (fly).	Actions Animals Nature	/ʌ/ duck jumper under		
module 6  My town p.64	Social studies (road signs)	There's a (pet shop). There are two (hospitals). Is there a (zoo) in your town? Yes. / No.	Places Actions	/tʃ/ chimp chair peach /ʃ/ sheep fish shirt		
module 7 My favourite food p.76	Maths (prices)  ** ** ** ** **  Value  Eat healthily.	I like (rice). sandwich - sandwiches tomato - tomatoes Do you like chips? Yes, I do. / No, I don't. I don't like (chips). I (get up) at (eight) o'clock. What time do you (go to bed)? At (nine) o'clock. How much is the (soup)? It's (€5). How much are the (beans)? They're (€4).	Food Actions	/θ/ thin thirteen teeth /ð/ this that mother		
module 8 Clothes p.88	Science (materials)	I'm wearing a (skirt). You're wearing (jeans). He's wearing (trainers). She's wearing a (hat). Is he/she wearing (glasses)? Yes, he/she is. / No, he/she isn't.	Clothes Seasons Materials	/aı/ white rice kite /əu/ home rose nose		
Phonics p.100						
Grammar boxes p.108						

Навчальне видання Мітчепл Г.К.

#### АНГЛІЙСЬКА МОВА

**ENGLISH** 

Підручник для 2 класу закладів загальної середньої освіти (з аудіосупроводом)

#### Рекомендовано Міністерством освіти і науки України

Підписано до друку 24.06.2019. Папір офсетний. Друк офсетний. Формат 84\*108/16, 11,76 умовн. друк. арк. Наклад 134315 прим. Замовлення № 000399

Віддруковано у ТОВ «КОНВІ ПРІНТ».

Свідоцтво про внесення суб'єкта видавничої справи до Державного реєстру видавців, виготівників і розповсюджувачів видавничої продукції. Серія ДК № 6115, від 29.03.2018 р. 03680, м. Київ, вул. Антона Цедіка, 12

Тел. (044) 332-84-73

ТОВ «Видавництво «Лінгвіст» 04208, м. Київ, просп. Василя Порика, 9-Г, к. 58 Свідоцтво про внесення суб'єкта видавничої справи до Державного реєстру видавців, виготівників і розповсюджувачів видавничої продукції. Серія ДК №6168 від 03.05.2018 р. Адреса редакції: 04071, Київ, вул. Нижній Вал 17/8 Email: publishing@linguist.ua

Тел. (044) 599-32-28

ISBN (укр.) 978-617-7713-20-2

© Smart Junior (Ukrainian edition), MM Publications.

Published by Publishing House Linguist, under license from MM Publications, 2019

Усі права застережено.

Жодна частина цього видання не може бути відтворена у будь-якій формі і будь-якими засобами без дозволу правовласника.

#### **Smart Junior 2 for Ukraine Student's Book**

H. Q. Mitchell

#### **MM Publications**

www.mmpublications.com info@mmpublications.com

Copyright © 2019 MM Publications

All rights reserved. No part of this publication may be reproduced, stored in a retrieval system or transmitted in any form or by any means, electronic, mechanical, photocopying, recording or otherwise, without permission in writing from the publishers.

We would like to thank Shutterstock and 123RF for permission to reproduce copyright photographs.

The publishers have tried to contact all copyright holders, but in cases where they may have failed, they will be pleased to make the necessary arrangements at the first opportunity.

ISBN: 978-618-05-3295-1 N1810005513-15271